2023 Annual Performance Report – Summary Findings

HSCO

Head Start

Collaboration Office

HSCO Annual Performance Reports (APRS)



- HSCOs are required to submit an APR annually on January 31st
- In 2023, OHS updated the APR reporting format to:
 - Better reflect current priority areas
 - Streamline reporting
 - Lessen reporting and analyses burdens
 - Provide more useful data on areas of strength and needs among HSCOs
- Data in these slides reflect responses from 53 HSCO submitted reports (NH did not have a HSCO at the time of reporting, so no information is available for NH).
 - For all maps in this slide deck, the results reflect responses from these 53 HSCOs.
 - Maps include boxes for AIAN, MSHS, PR, and DC. If no box is shown or if a state is greyed out on a map then the area either was not a priority for the HSCO in 2023 or they reported low involvement in that issue or topic.
- Data were submitted electronically using Qualtrics.



Collaboration Office Demographics

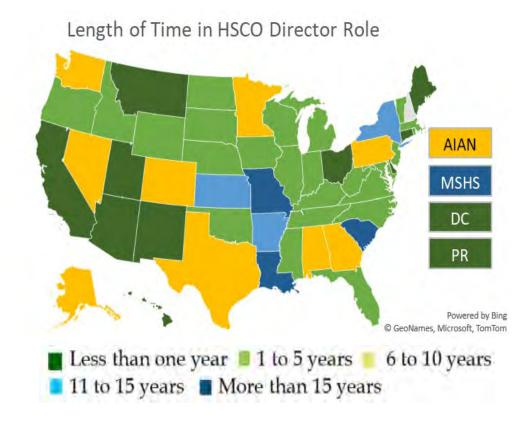
Demographics



States with new HSCOs in the past year

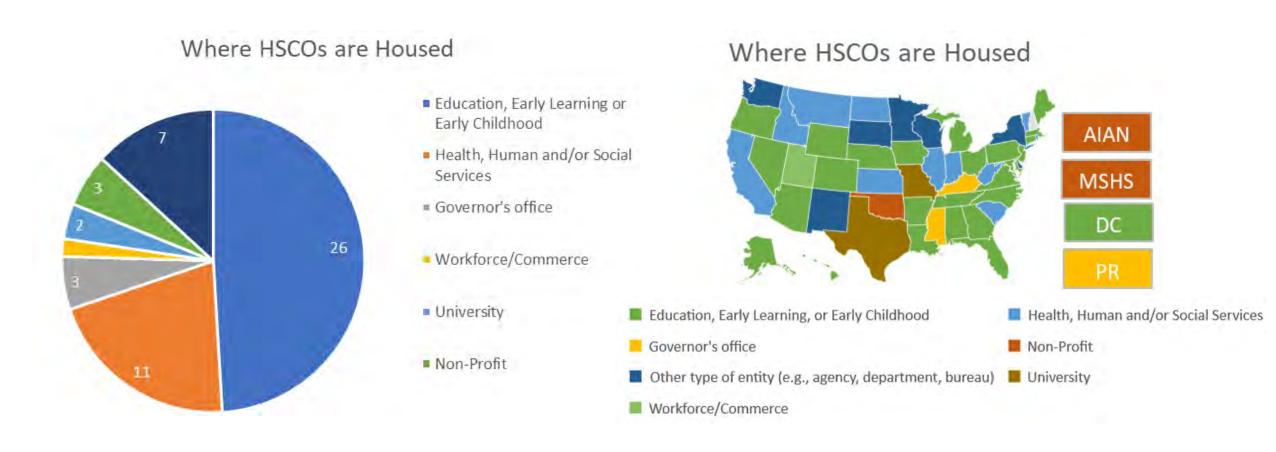
 AZ, CA, CT, DC, DE, ME, MT, NH, NJ, NM, PR, UT

HSCO positions in OH and HI were vacant at the time of reporting



Demographics (cont.)

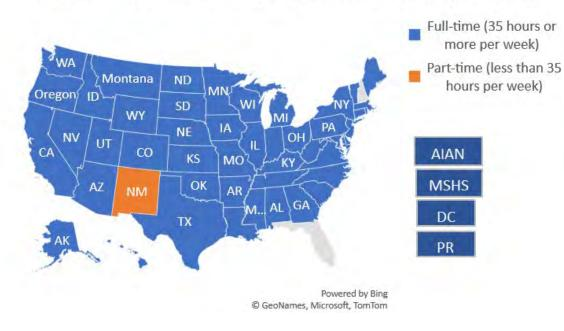




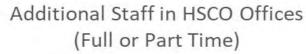
Demographics (Continued)



Director - Full or Part Time (regardless of funding source*)



*HSCO director salaries may be supplemented by other funding sources beyond the HSCO Grant (due to Head Start Act cap on size of HSCO grant awards).





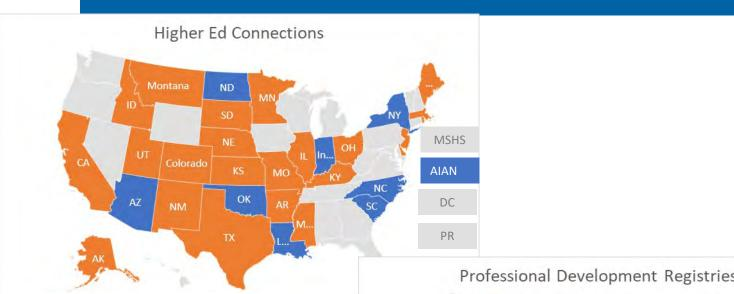
Some Collaboration Offices have additional staff members (part or full time) working on HSCO related efforts, though funding may come from non-HSCO grant sources



Workforce

Workforce-Related Activities in 2023 APRs

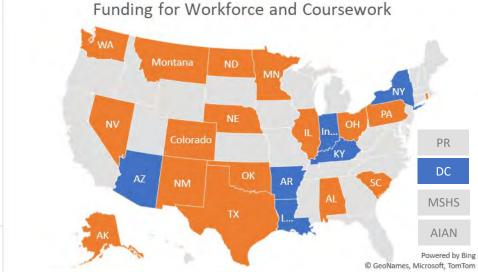




States (including symbols for DC, PR, AIAN and MSHS) are greyed out if the topic area was not a priority in 2023 or if the HSCO reported a low level of involvement



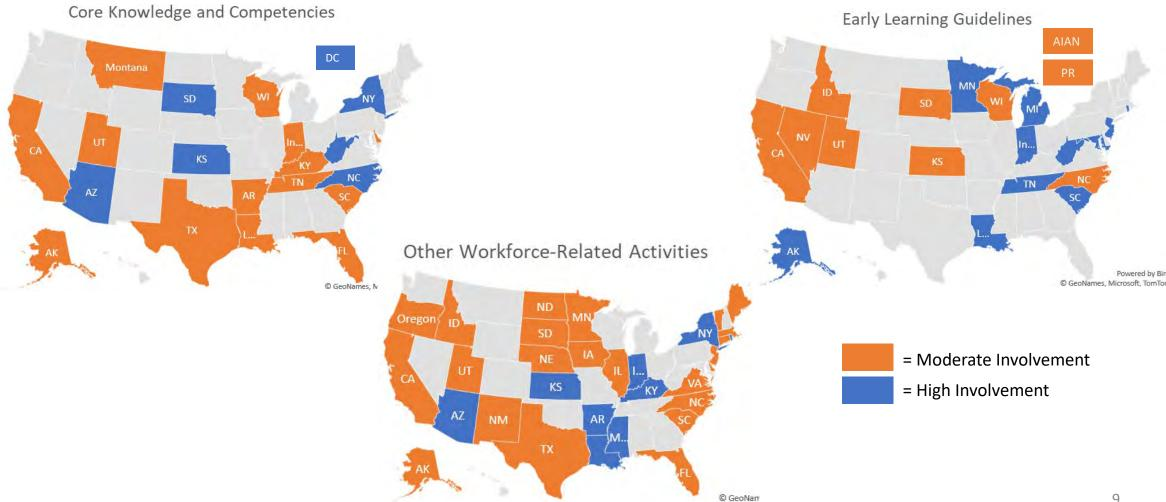
@ GeoNames, Microsoft, TomTom



= High Involvement
= Moderate Involvement

Workforce-Related Activities in 2023 APRs



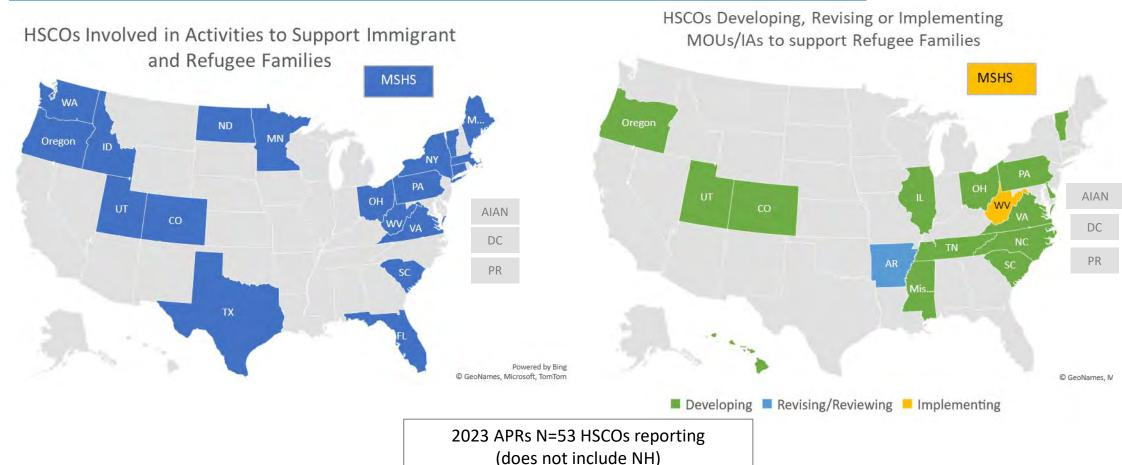




Supporting Refugee Families, Children with Disabilities, Families Experiencing Homelessness

HSCO Efforts to Support Refugee Families



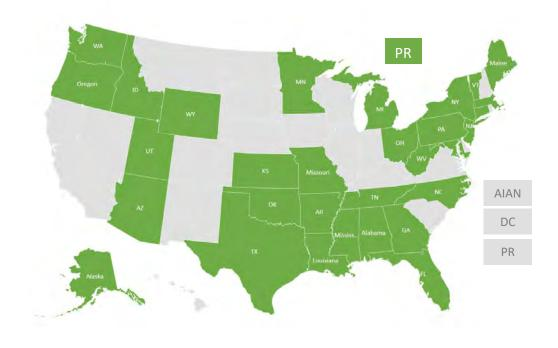


Supporting Families Experiencing Homelessness





State or Regional Priorities on Homelessness



2023 APRs
N=53 HSCOs reporting (does not include NH)

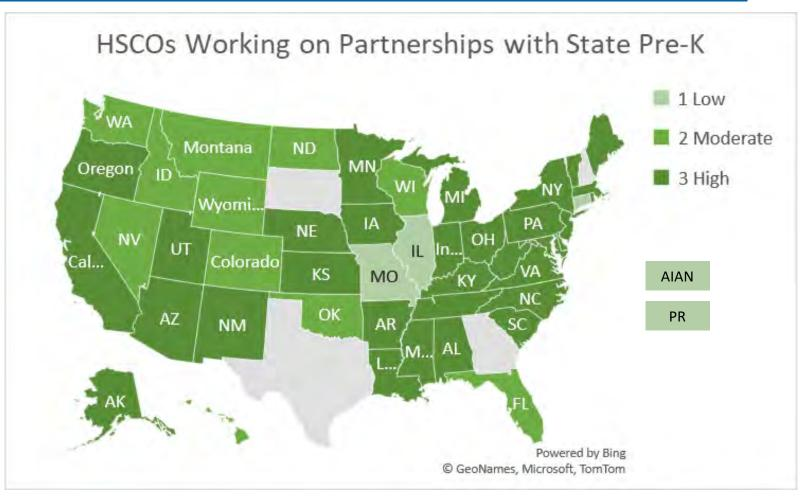
DC



Preschool and PDG B-5

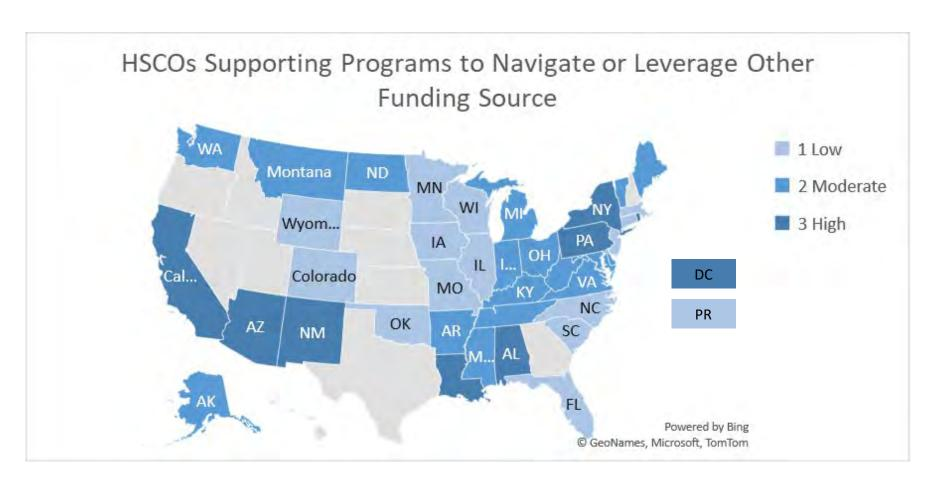
State Preschool – under development





Navigating and Leveraging Preschool Funding Sources

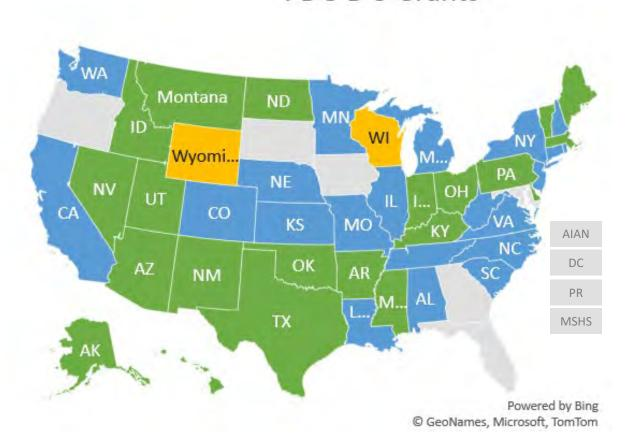




Current PDG B-5 Grantees



PDG B-5 Grants

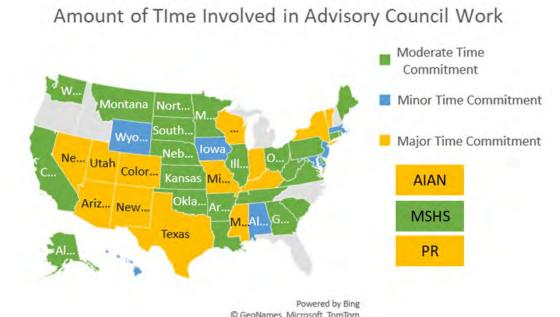


- 1-year Planning Grants in No-Cost-Extension
- 3-year Renewal Grants
- Renewal Grants in No Cost-Extension

State Advisory Councils



- 35 HSCOs are voting members and/or subcommittee or workgroup members of their advisory committee
- 3 HSCOs do not have (FL) or do not know if their state has an active advisory council (ID, NC)
 - OR has an early learning council but the HSCO is not involved
 - MI advisory council in transition state is establishing a new
 Office of Early Childhood Education



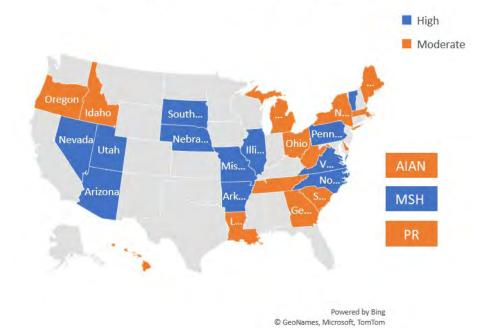




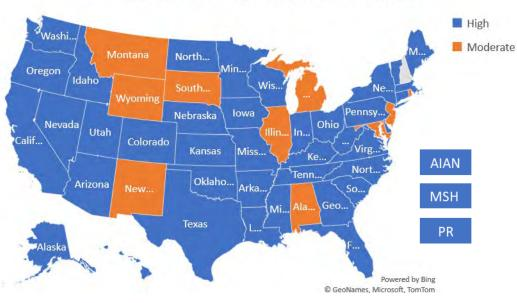
How HSCOs do their work

Current HSCO Efforts

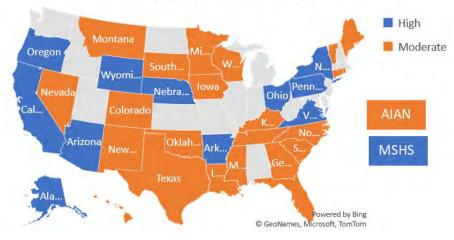
MOUS/IAs - Moderate or High Effort



Participation in Workgroups, Task Forces, etc



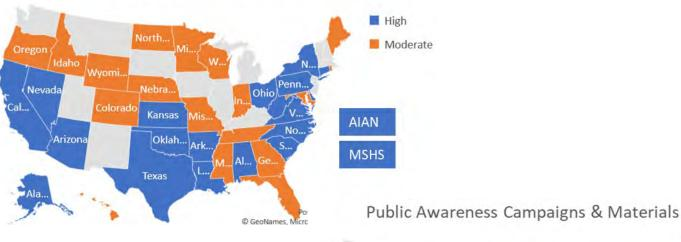
Educating and Informing Stakeholders/Legislators - Moderate or High Effort



Current HSCO Efforts (CONT.)

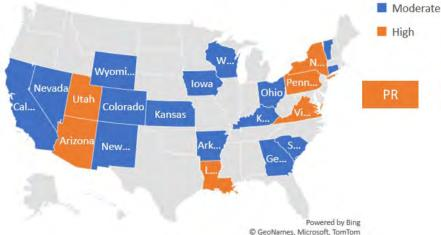


Planning Conferences, Trainings, Webinars Moderate or High Effort



Providing Info and Support to Local Programs







Health, Mental Health and Child Welfare

Annual Report Findings – Medical/Dental Home



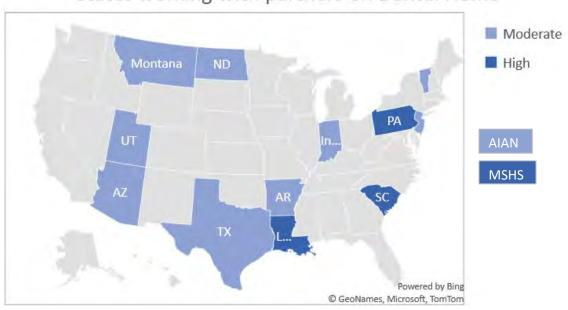
Medical home focus

States working with State Partners on Medical Home



Dental home focus

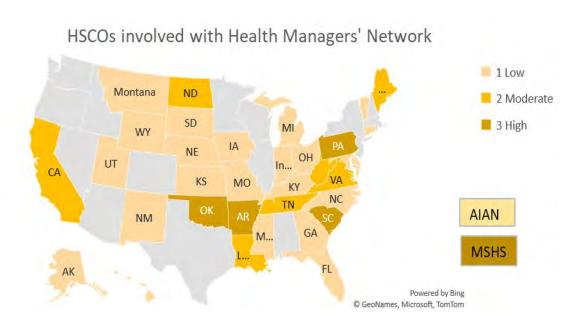
States working with partners on Dental Home



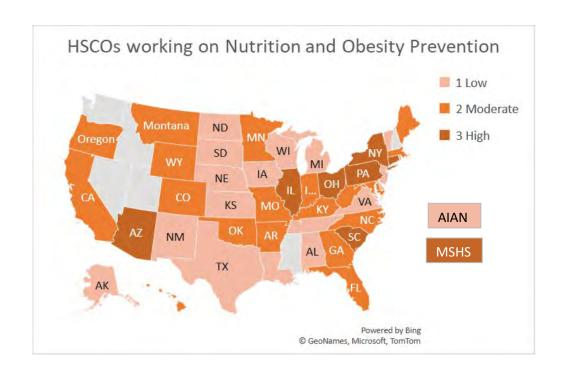
Annual Report Findings – Cont'd.



Health Managers' Network



Nutrition and Obesity Prevention



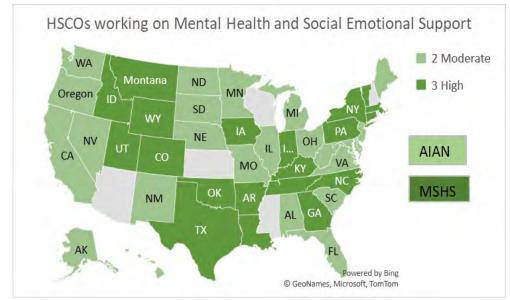
Annual Report Findings - Mental Health



 42 HSCOs are moderately or highly involved in activities to address mental health and social emotional supports

HSCOs Engaged in Pyramid Work





 14 HSCOs actively engaged in Pyramid Model work

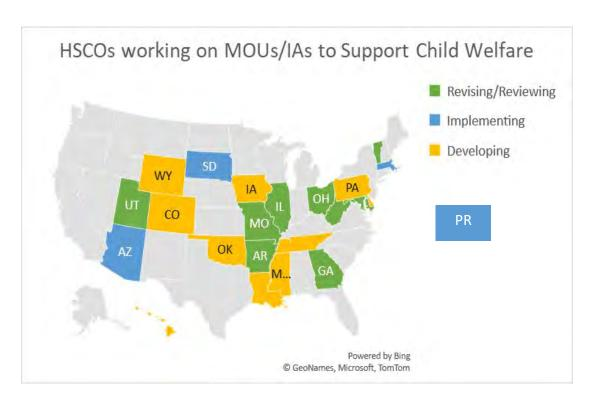
Powered by © GeoNames, Microsoft, Ton



Annual Report Findings – Child Welfare



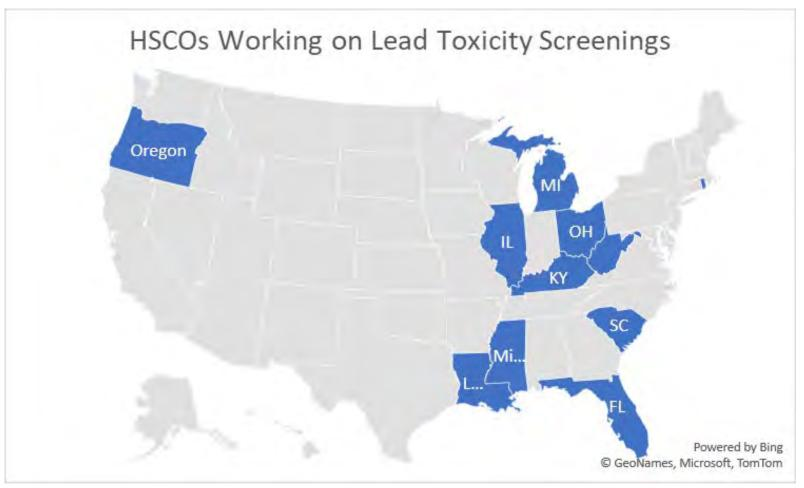
- 24 HSCOs are working on MOUs with Child Welfare (see map)
- AR, CA, FL, GA, ID, IL, IN, MN, MS, PA, RI & WY are working on child welfare referral processes
- CT, CO, IA, KY, NY, & OR are working on other child welfare efforts: aligning state plans; sharing resources; raising awareness; collaborating with new state Office of Prevention to align strategies and services; and building statewide partnerships





Annual Report Findings – Lead Toxicity Screenings



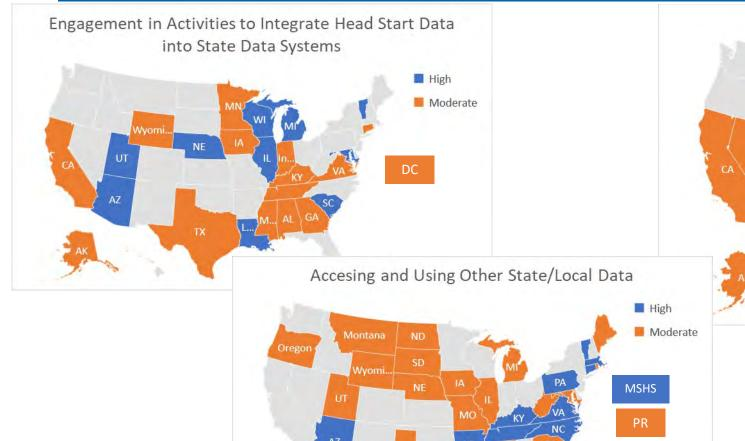




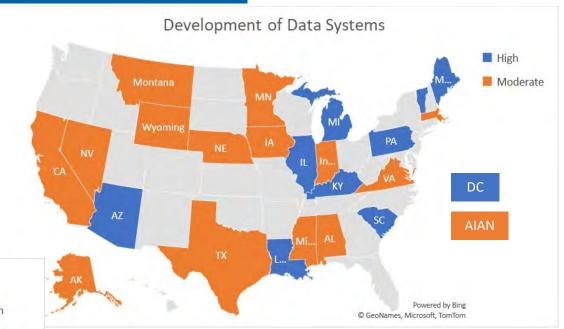
Data Systems and Data Use

Data Systems





© GeoNames, Microsoft, TomTom



Data Systems (continued)



