

Understand
Understand Common
experiences of families of
children with disabilities
and suspected delays

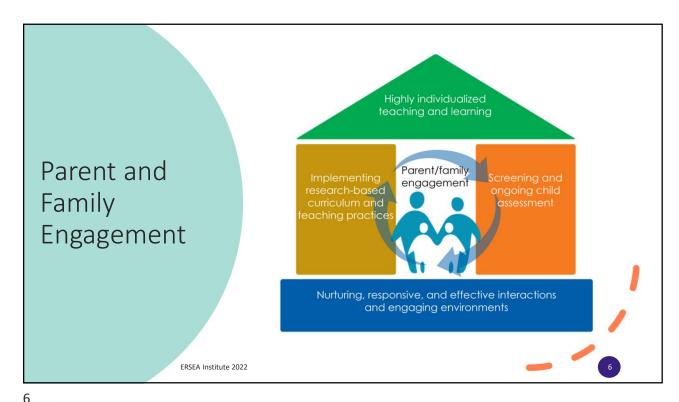
Explore

Explore Strategies to
support families and build
partnerships during the
ERSEA process



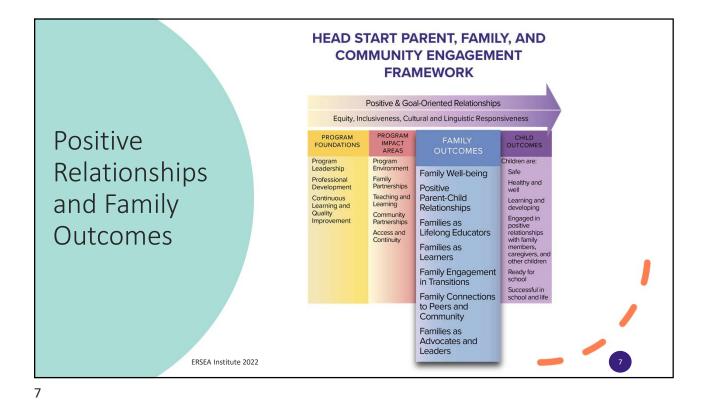





















Family Adaptation: Emotional Reactions



- Relief
- Guilt or anger
- Grief
- Lost time

10

10



ERSEA Institute 2022



Differential Response and Adaptation

Mediating Factors

- Financial strain
- Childcare
- Support services
- Isolation
- Social support
- Child characteristics

ERSEA Institute 2022



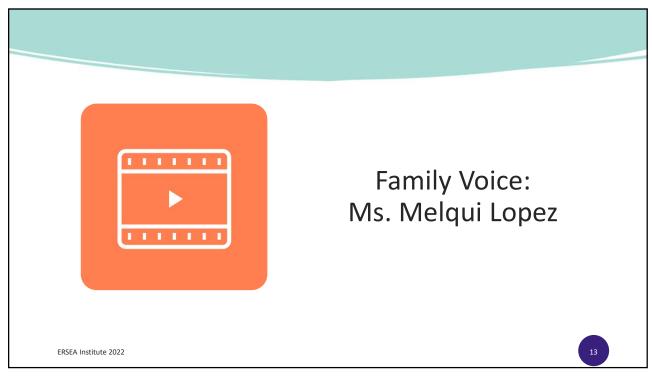
11

11

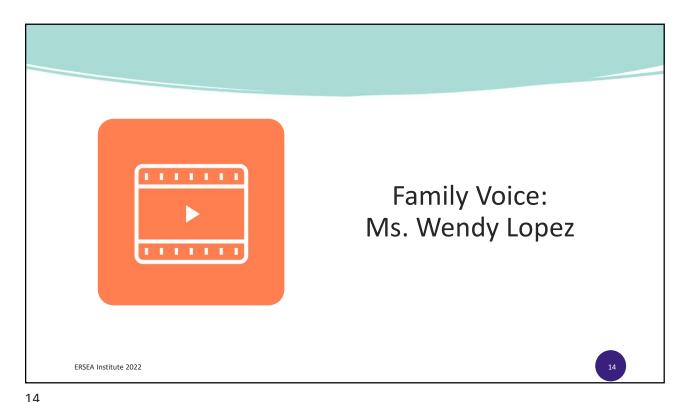








13









Partnership Strategies



Family Support Priorities

- Accurate, accessible, culturally relevant information
- Emotional and social support
- Resources
- Access to services
- Advocacy



ERSEA Institute 2022

17

17

Effective Family Engagement

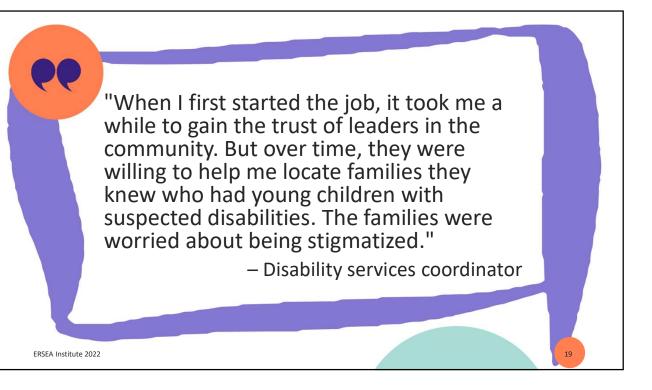
- Relationship-based
- Ongoing
- Responsive to strengths and needs of families
- Program-wide
- Collaborative
- Supportive of children's growth, development, and learning
- Culturally and linguistically appropriate

ERSEA Institute 2022









19













